PRELIMINARY
DO NOT BUILD FROM THIS PRINT

REV	DESCRIPTION	DATE	CHECK'D	APPRV'D
0	PROPOSAL	11/17/2003	KS	
1	LENGTHEN RIM, ADD LICOR CONNECTORS	11/19/2003	KS	
2	ADJUSTED LENGTH, MOVED CONNECTORS	12/5/2003	KS	

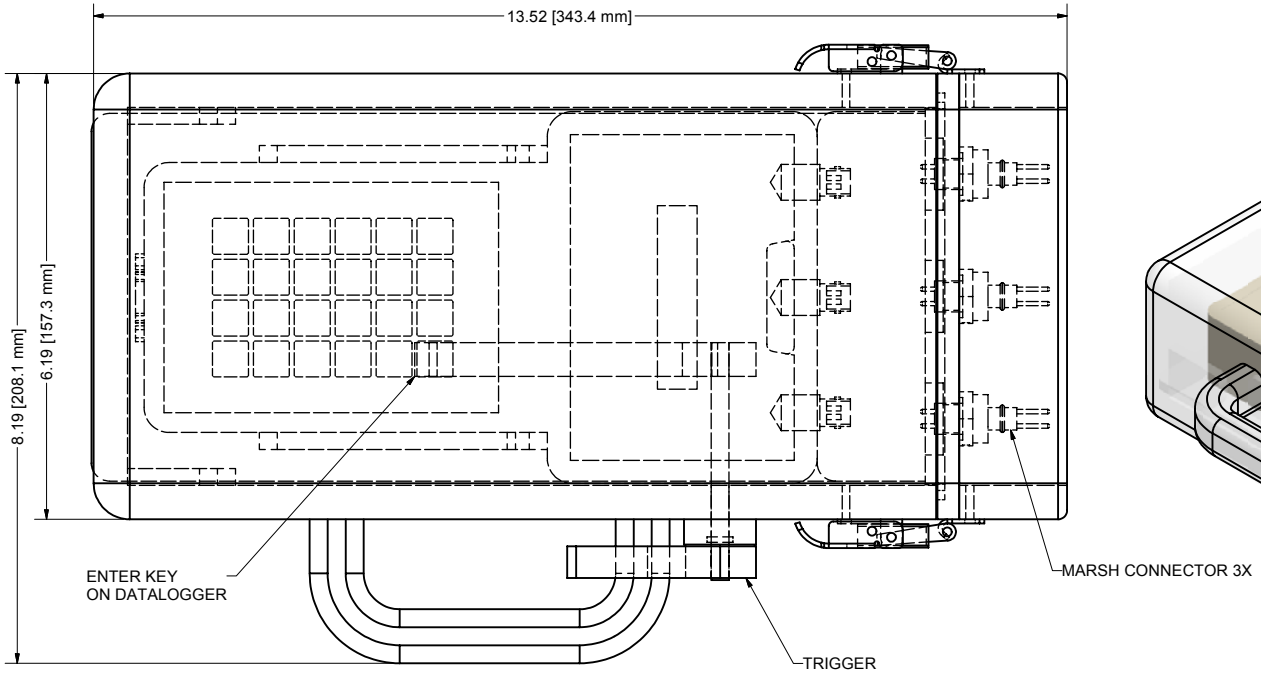

TOP VIEW

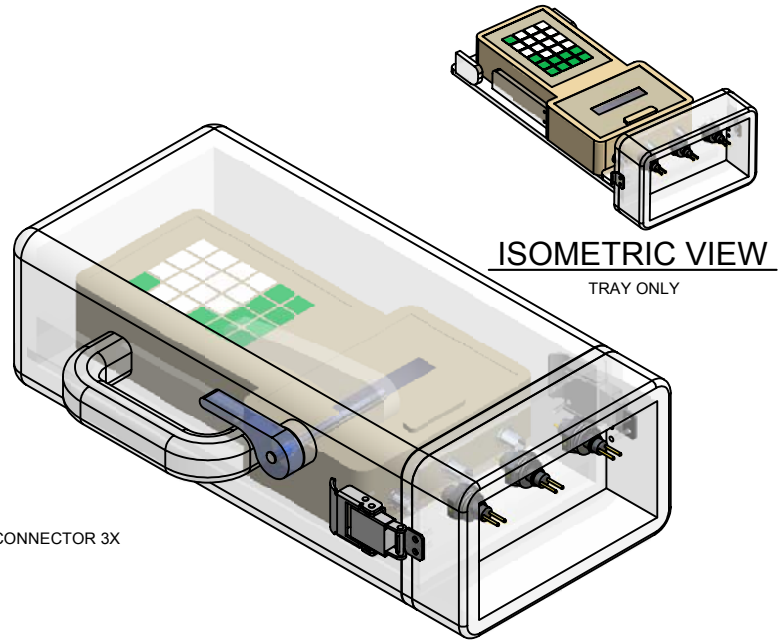

ISOMETRIC VIEW
TRAY ONLY

ISOMETRIC VIEW
NOT SHOWN: SENSOR MOUNT OF LOC-LINE FLEX TUBE, APRX 16" LONG

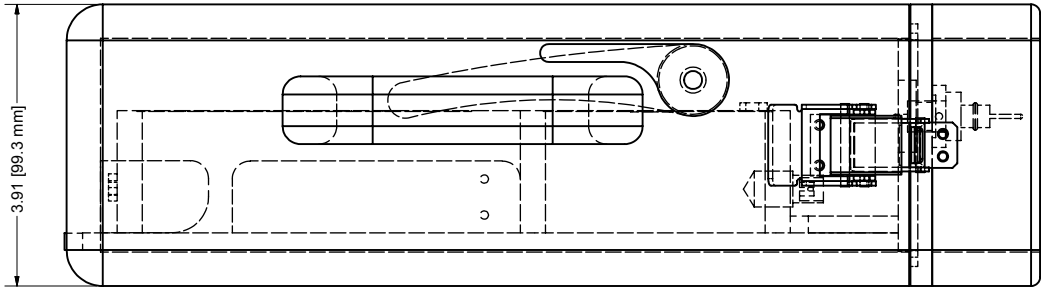

SIDE VIEW

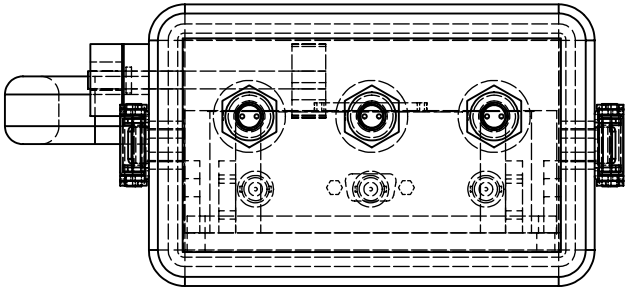

FRONT VIEW

NOTES, UNLESS OTHERWISE SPECIFIED:
1. MAT'L: .47 INCH [12mm] CLEAR CAST ACRYLIC
2. FASTENERS, LATCHES, SHAFTS: 303 STAINLESS STEEL
3. O-RINGS: BUNA-N, 70 DUR

ELECTRONIC DOCUMENT
DO NOT ACCEPT MANUAL CHANGES

STATEMENT OF CONFIDENTIALITY
THIS DOCUMENT IS THE PROPERTY OF
THE SEXTON COMPANY LLC.
IT IS ISSUED IN STRICT CONFIDENCE AND SHALL NOT BE REPRODUCED, COPIED OR USED AS THE BASIS FOR THE MANUFACTURE OR SALE OF APPARATUS WITHOUT PRIOR WRITTEN PERMISSION.

UNLESS OTHERWISE SPECIFIED DIMENSIONS ARE IN INCHES
TOLERANCES ARE:
LINEAR
X.X = ± .03
X.XX = ± .02
X.XXX = ± .010
ANGULAR
X.X° = ± 1°
X.XX° = ± .5°
SURFACE FINISH
63

DRAWN K. SEXTON	DATE 11/17/2003	THE SEXTON COMPANY LLC 860 E STREET NE, SALEM, OR 97301 V: 503-371-6239 F: 503-371-0994
DESIGN ENG. K. SEXTON	DATE	LI-1400 HOUSING JANE DOE - U of SOMEWHERE
MFG. ENG.	DATE	
CHECKED	DATE	SIZE C · THIRD ANGLE PROJECTION · DWG NO. 9300203 · REV 2
DIMENSIONS & TOLERANCES PER ANSI Y14.5M-1994		DO NOT SCALE DRAWING · SHEET 1 OF 1